

TURLOCK POLICE DEPARTMENT

# MONTHLY REPORT JUNE **STAFF UPDATE**



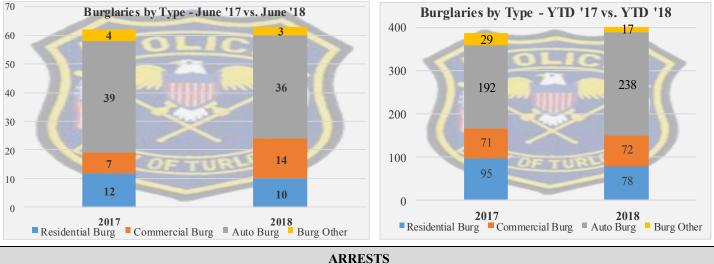
PRESENTED TO COUNCIL: JULY 24, 2018 TPD Tip Line • 668-5550 ext. 6780 • TPDtipline@turlock.ca.us

# **DEPARTMENT STATISTICS:**

Current information as of 7/12/18

TOP CALLS FOR SERVICE									
<u>June 2017:</u>	<u>June 2018:</u>	<u>% Chg.:</u>	<u>2017 YTD</u> (JanJune):	<u>2018 YTD</u> (JanJune):	<u>% Chg.:</u>				
Suspicious Person (186)	Suspicious Person (176)	-5%	Suspicious person (1,024)	Suspicious person (983)	-4%				
Disturbance—Verbal (159)	Disturbance—Other (164)	NA	Disturbance—Verbal (861)	Disturbance—Verbal (872)	+1%				
Security Check (124)	Security Check (122)	-2%	Disturbance—Other (682)	Code 6 / Investigation (699)	NA				
Top 3 Calls account for 11.2% of the total number of Calls for Service, 4,186Top 3 Calls account for 11.56% of the total number of Calls for Service, 3,995Top 3 Calls account for 10.85% of the total number of Calls for Service, 23,656Top 3 Calls account for 10.82% 									
	BURGLARIES BY TYPE								

	<u>June 2017:</u>	<u>June 2018:</u>	<u>% Chg.:</u>	<u>2017 YTD</u> (JanJune):	<u>2018 YTD</u> (JanJune):	<u>% Chg.:</u>
Auto Burg.	39	36	-8%	192	238	+24%
<b>Residential Burg.</b>	12	10	-17%	95	78	-18%
Comm. Burg.	7	14	+50%	71	72	+1%
BurgOther	4	3	-25%	29	17	-41%



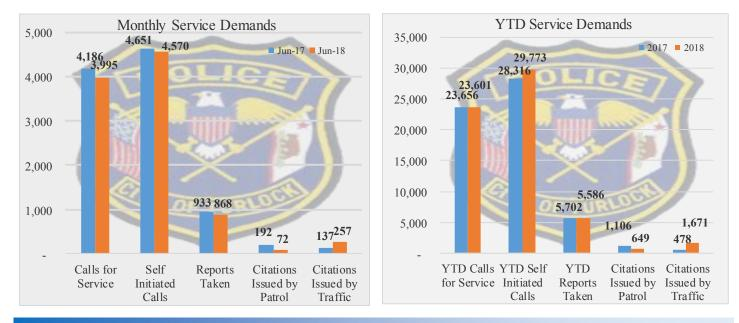
#### June 2017: 372

#### June 2018: 313

% Chg.: -16%

	RESPONSE TIMES											
June						YTD (Ja		% Chg. in YTD				
	2	<u>017:</u>	2	<u>2018:</u>		<u>2017:</u>		<u>2018:</u>		Calls Rec'd:	Response Time:	
Priority 1	67	05:22	80	08:13	402	07:07	400	06:59		-0.5%	-2%	
Priority 2	268	14:29	257	13:28	1,437	13:48	1,439	14:24		+0.1%	+4%	
Priority 3	1,663	41:48	1,485	41:08	9,493	42:48	9,027	40:17		-5%	-6%	
Priority 4	400	1:02:32	330	50:55	1,882	1:00:58	1,771	59:21		-6%	-3%	
	TOP 3 CALLS FOR SERVICE FOR PATROL BY VOTING DISTRICT											
<u>D</u>	istrict 1:			District 2:		District 3:				District 4:		
1. Suspicio	us Person (	60)	1. Disturb	. Disturbance—Verbal (6		Suspiciou	Suspicious Person (27)		1.	Disturbance—Noise (32)		
2. Disturba	nce-Verb	al (43)	2. Suspici	. Suspicious Person (48)		Disturbar	Disturbance—Verbal (15)		2.	Suspicious Person (21)		
3. Commer	cial Alarm	(39)	3. Trespas	sing (45)	3.	Suspicious Veh/Per (13)			3.	Disturbance-Verbal (20)		

SERV	ICE	DEMANDS	5:					Cur	rent information a	us of 7/5/18		
	CALLS FOR SERVICE						SELF INITIATED					
Ju	ne	2017 YTD	2018 YTD	YTD % Chg.:		June		2017 YTD	2018 YTD	YTD %		
<u>'17:</u>	<u>·18:</u>	(JanJune):	(JanJune):			<u>'17:</u>	<u>'18:</u>	(JanJune):	(JanJune):	Chg.:		
4,186	3,995	23,656	23,601	-0.2%		4,651	4,570	28,316	29,773	+5%		
		REPORTS	S TAKEN			CITATIONS ISSUED						
Ju (17)	-	2017 YTD (JanJune):	2018 YTD (JanJune):	YTD % Chg.:		Patrol June '18	Traffic Unit June '18	2017 YTD Dept. Total (JanJune):	2018 YTD Dept. Total (JanJune):	YTD % Chg.:		
<u>'17:</u> 933	<u>'18:</u> 868	5,702	5,586	-2%		72	257	( <b>JanJune)</b> . 1,584	( <b>JanJune)</b> . 2,320	+47%		



#### **SPECIAL DEPLOYMENT EFFORTS:**

- Coffee with the Chief, June 16, 2018-Chief Amirfar hosted another Coffee with the Chief event. This event is open to the 1 community to come and address any questions or concerns they have about Turlock directly with the Chief of Police.
- VIPS completed the task of assisting the Post Office with placing informational stickers about how to report damage and/or mail 2. theft on community mailboxes. This project has taken several months to successfully reach every community mailbox in Turlock. Thank you to our volunteers for their great work.
- On June 14, the Turlock Police Department assisted with the Special Olympics Torch Run. The Traffic Safety Unit and marked 3. patrol units provided traffic control for the group while running through Turlock, and the TSU expended their escort through the county to Ripon.

### ANIMAL SERVICES & PET OF THE MONTH:

- The promotion of \$25 cat adoptions from the month of May was extended through June, totaling with 10 cats adopted to new 1 forever homes.
- During June, Animal Services' promotion for free microchips for pets totaled 25 pets micro-chipped before July 4. This 2. promotion is extending through the month of July.
- 3. Officers visited 23 residents for pet license enforcement.
- July Pet of the Month is "Liberty," a 4 month old Chihuahua mix. See Animal Services presentation or Facebook page for more 4. information.

### **SOCIAL MEDIA EFFORTS:**

- 1. Public education through our social media pages is helping the Department communicate information to the public on a variety of topics including but not limited to:
  - Daily posts of Supervisor Patrol Logs Personal/Traffic Safety Tips
  - Crime Stoppers Posts
- Press Releases
- Police Department Recruitments • City Recruitments
- 2. Department social media pages statistics (updated from May 2018 report):
  - Facebook—11,052 (+41 likes)
  - Twitter—5,952 followers (+37 followers)
  - Instagram—2,218 followers (+76 followers)

- YouTube—39 subscribers
- NextDoor—5,693 total members (+70 new members / 16% claimed households in Turlock)

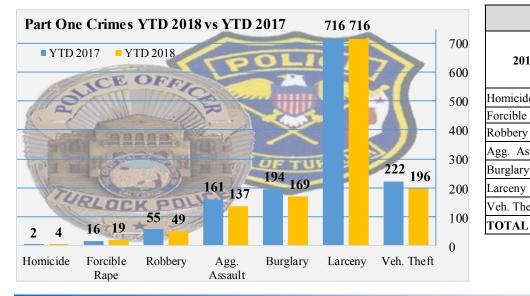
• Coffee with the Chief Events

Current information as of 7/5/18

## **PART ONE CRIMES:**

Current information as of 7/11/18

2018	JAN	FEB	MAR	APR	MAY	JUN	2018 YTD Crime Rate	YTD 2017	YTD 2018	YTD % Diff. '18 vs '17
Homicide	0	0	0	1	1	2	0.05	2	4	+100%
Forcible Rape	6	2	4	1	5	1	0.25	16	19	+19%
Robbery	5	11	7	4	13	9	0.66	55	49	-11%
Agg. Assault	21	25	18	31	14	28	1.83	161	137	-15%
Burglary	31	30	30	32	20	26	2.26	194	169	-13%
Larceny	126	128	123	116	118	105	9.58	716	716	0%
Veh. Theft	42	20	25	34	49	26	2.62	222	196	-12%
TOTAL	231	216	207	219	220	197	17.26	1,366	1,290	-6%



UCR	UCR 5 YEAR AVERAGE							
2018	YTD 2018	5 YR AVG. YTD Jan-Jun	% Diff. 2018 vs 5 Yr Avg					
Homicide	4	2.2	+82%					
Forcible Rape	19	10.8	+76%					

48.8

132

259

789.4

236.4

1,479

0%

+3%

-35%

-9%

-17%

-13%

49

137

169

716

196

1,290

Agg. Assault

Burglary

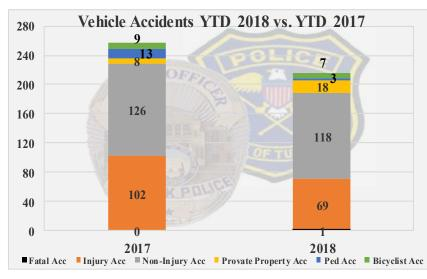
Larceny

Veh. Theft

# **TRAFFIC ACCIDENTS:**

(\*Pending 0 Accident Reports)

	Population	Staff Level	Officers per Capita	Pedestrian Accidents	Bicyclist Accidents	Fatal Accidents	Injury Accidents	Non-Injury Accidents	Private Prop. Accidents	TOTAL ACC
June 2017	72,879	78	1.07	4	3	0	36	33	4	73
June 2018	74,730	78	1.04	2	2	0	19	41	14	74
% Chg.	+3%	-	-2%	-50%	-33%	-	-47%	+24%	+250%	+1%
2017 YTD (JanJun.)	72,879	78	1.07	13	9	0	194	261	24	479
2018 YTD (JanJun.)	74,730	78	1.04	3	7	1	143	244	33	421
% Chg.	+3%	-	-2%	-77%	-22%	+100%	-26%	-7%	+38%	-12%



PRIMARY TRAFFIC COLLISION FACTORS								
June 2017:	June 2018:							
Red Light Violation (5)	Red Light Violation (5)							
Left Turn Failure to Yield (4)								
Failure to Yield at Stop Sign (3)								

\*PCF's listed of only 3 or more